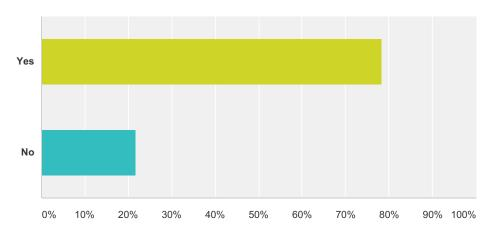


#### Q1 Do you prepare and conduct regular reviews of your company's audit firm with the audit committee?

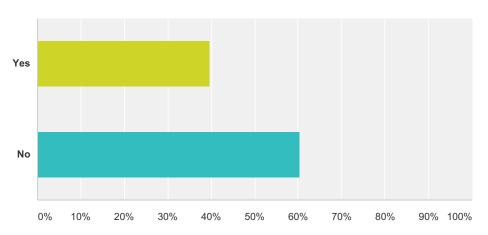
Answered: 101 Skipped: 2



| Answer Choices | Responses        |
|----------------|------------------|
| Yes            | <b>78.22%</b> 79 |
| No             | <b>21.78%</b> 22 |
| Total          | 101              |

# Q2 As part of your preparation, do you do a peer review and comparison of other companies and their audit firms?

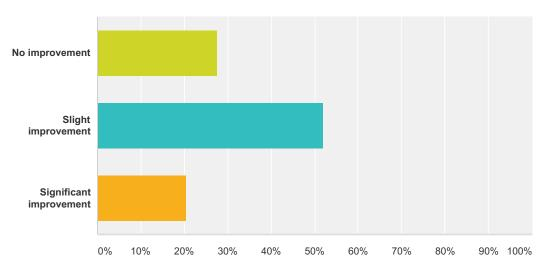
Answered: 101 Skipped: 2



| Answer Choices | Responses        |
|----------------|------------------|
| Yes            | <b>39.60%</b> 40 |
| No             | <b>60.40%</b> 61 |
| Total          | 101              |

## Q3 Has the process to pull together that data and prepare a report improved in the last 10 years?

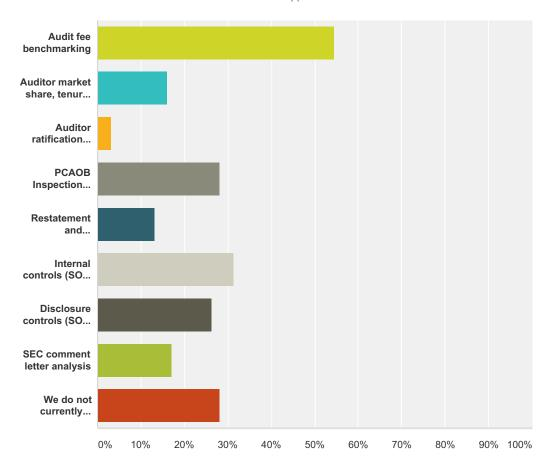
Answered: 98 Skipped: 5



| Answer Choices          | Responses |    |
|-------------------------|-----------|----|
| No improvement          | 27.55%    | 27 |
| Slight improvement      | 52.04%    | 51 |
| Significant improvement | 20.41%    | 20 |
| Total                   |           | 98 |

#### Q4 As part of the review process, do you provide any of the following reports to the audit committee? (Check all that apply)

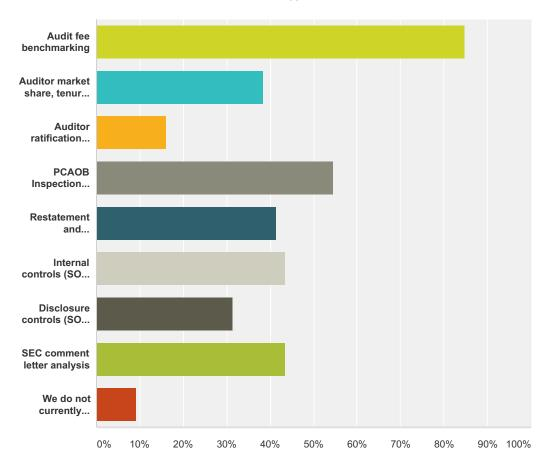
Answered: 99 Skipped: 4



| nswer Choices   | Responses |    |
|---|-----------|----|
| Audit fee benchmarking  | 54.55%    | 54 |
| Auditor market share, tenure, and rotation analysis             | 16.16%    | 16 |
| Auditor ratification benchmarking                               | 3.03%     | ;  |
| PCAOB Inspection Reports benchmarking                           | 28.28%    | 2  |
| Restatement and non-recurring adjustments analysis              | 13.13%    | 1  |
| Internal controls (SOX 404) analysis                            | 31.31%    | 3  |
| Disclosure controls (SOX 302) analysis                          | 26.26%    | 2  |
| SEC comment letter analysis                                     | 17.17%    | 1  |
| We do not currently provide any of these to our audit committee | 28.28%    | 2  |
| tal Respondents: 99   |           |    |

## Q5 Which of the following reports do you think are/would be useful to your audit committee? (Check all that apply)

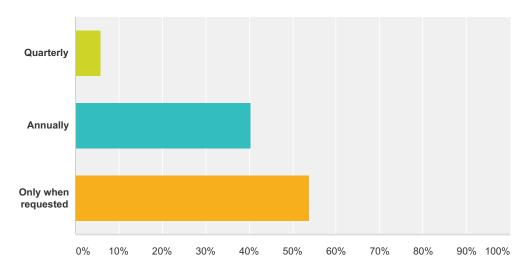
Answered: 99 Skipped: 4



| Answer Choices   | Responses |    |
|--|-----------|----|
| Audit fee benchmarking   | 84.85%    | 84 |
| Auditor market share, tenure, and rotation analysis                        | 38.38%    | 38 |
| Auditor ratification benchmarking  | 16.16%    | 16 |
| PCAOB Inspection Reports benchmarking                                      | 54.55%    | 54 |
| Restatement and non-recurring adjustments analysis                         | 41.41%    | 4  |
| Internal controls (SOX 404) analysis                                       | 43.43%    | 43 |
| Disclosure controls (SOX 302) analysis                                     | 31.31%    | 3  |
| SEC comment letter analysis  | 43.43%    | 43 |
| We do not currently provide any of this information to our audit committee | 9.09%     | Ç  |
| otal Respondents: 99   |           |    |

### Q6 How often do you provide research on your independent auditor to your audit committee?

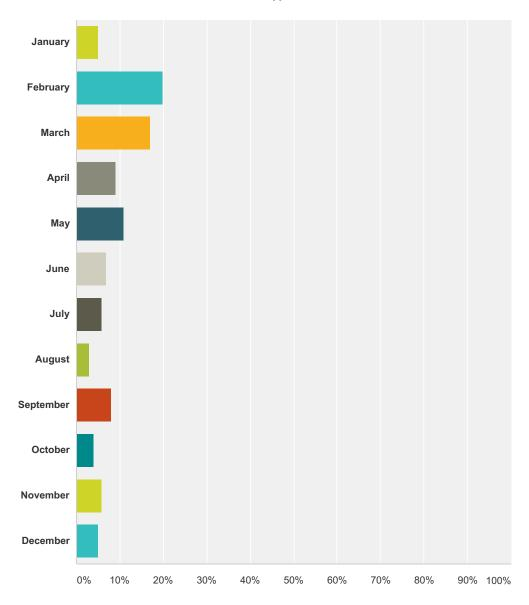
Answered: 102 Skipped: 1



| Answer Choices      | Responses        |
|---------------------|------------------|
| Quarterly           | <b>5.88%</b> 6   |
| Annually            | <b>40.20%</b> 41 |
| Only when requested | <b>53.92%</b> 55 |
| Total               | 102              |

### Q7 When does your audit committee meet to discuss the appointment of your independent auditor?

Answered: 101 Skipped: 2



| Answer Choices | Responses |    |
|----------------|-----------|----|
| January        | 4.95%     | 5  |
| February       | 19.80%    | 20 |
| March          | 16.83%    | 17 |
| April          | 8.91%     | 9  |
| May            | 10.89%    | 11 |
| June           | 6.93%     | 7  |

| July      | 5.94% | 6   |
|-----------|-------|-----|
| August    | 2.97% | 3   |
| September | 7.92% | 8   |
| October   | 3.96% | 4   |
| November  | 5.94% | 6   |
| December  | 4.95% | 5   |
| Total     |       | 101 |